

BA IN OPERATIONS MANAGEMENT AND ANALYSIS: ANNUAL ASSESSMENT PLAN & FINDINGS 2013-2014 ACADEMIC YEAR

2013 – 2014 CURRICULUM MAP							
	PLO 1	PLO 2	PLO 3	PLO 4	PLO 5		
	Apply systems analysis to management decisions and operational success.	Assess methods of quality management, product and service development, and learn processes in business operations.	Develop skills in managing projects and programs.	Examine globalization effects on the organization's operations, supply chain, and product or services production.	Understand effective decision-making, problem solving, and technical skills required in management.		
MGT 330: Management for Organizations	1	ı	ı	ı	1		
ECO 204 Principles of Microeconomics	R		R	R	R		
ACC 205 Principles of Accounting I	R		R		R		
ACC 206 Principles of Accounting II	R		R		R		
BUS 308: Statistics for Managers	R				R		
BUS 307 Operations Management & Quantitative Techniques	R	R	R		R		
INF 336 Project Procurement Management	R	R		М	R		
INF 337 Integrated Cost & Schedule Control	М	R	М		M		
INF 340 Business Systems Analysis	R	R					

Office of Learning Assessment and Program Review

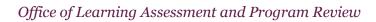


BUS 461 Decision Modeling & Analysis	M	R	M	R	М
BUS 445 Total Quality Management		М	М		R
BUS 446 Production Operations Control					R
BUS 401 Principles of Finance	М		М		М
INF 410 Project Management			М		
BUS 402 Strategic Management & Business Policy	М		М	М	М

I(INTRODUCED) R (REINFORCED) M (MASTERED)



L - Apply systems and	alysis to management decisions and	d operational success.			
MEASURE	ACCEPTABLE TARGET	TOTAL NUMBER OF STUDENT RECORDS MEETING ACCEPTABLE TARGET	TOTAL NUMBER OF STUDENT RECORDS OBSERVED	ASSESSMENT RESULTS: PERCENTAGE OF STUDENT RECORDS MEETING ACCEPTABLE TARGET	ASSESSMEI RESULTS 1. EXCEEDS ACCEPTAB TARGET 2. MEETS T ACCEPTAB TARGET 3. DOES NOT

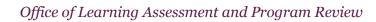




Direct Measure 1: CPC Comprehensive Exam – Management Section	BA Operations Management and Analysis students, on average, must score at or above the average in the Peregrine Academic Services (PAS) Online Campus and Traditional Campus Aggregate Pools related to the Management section of the CPC comprehensive exam when compared to other competitive programs.	Ashford: Total 26, Mean 606: Traditional: Total 10841, Mean 519, Online: Total 8163 Mean, 567	Ashford: Total 26, Mean 606: Traditional: Total 10841, Mean 519, Online: Total 8163 Mean, 567	On average BA Operations Management and Analysis students scored above the average of the Peregrine Academic Services Online Aggregate Pool and above the average of the Traditional Aggregate Pool on the Management section of the Common Professional Component comprehensive exam.	2. MEETS THE ACCEPTABLE TARGET
Direct Measure 2: CPC Comprehensive Exam-Score	90% must score 400 or higher on the CPC comprehensive exam.	24	26	24 out of 26 (92.31%) BA Operation Management and Analysis students from July 1, 2013 to June 30, 2014 scored 400 or higher on the CPC comprehensive exam.	1. EXCEEDS THE ACCEPTABLE TARGET




Direct Measure 3: BUS 461 Final Project	70% of BA Operations Management and Analysis students must receive a proficient or distinguished evaluation on relevant content criteria mapped to this PLO.	167	212	167 out of 212 (78.77%) BA Operation Management and Analysis records evaluated indicate proficient or distinguished performance on the BUS 461 Final Paper content criteria mapped to PLO 1.	1. EXCEEDS THE ACCEPTABLE TARGET
Indirect Measure 1: End of Program Survey: I understand the learning objectives of my course.	70% or more of students exiting the program will express satisfaction on the End of Program Survey by indicating either "Agree" or "Strongly Agree." The item to be used will be: • I understand the learning objectives of my courses.	49	55	89.09% of BA Operations Management & Analysis students upon completion of the program during the 2013-14 assessment cycle indicated that they agreed or strongly agreed that they understand the learning objective of my courses.	1. EXCEEDS THE ACCEPTABLE TARGET
Indirect Measure 2: End of Program Survey The curriculum was	70% or more of students exiting the program will express satisfaction on the End of Program Survey by indicating either "Agree"	52	55	94.54% of BA Operations Management & Analysis students	1. EXCEEDS THE ACCEPTABLE TARGET





relevant to my professional needs.	or "Strongly Agree." The item to be used will be: • The curriculum was relevant to my professional needs.			upon completion of the program during the 2013-14 assessment cycle indicated that they agreed or strongly agreed that that the curriculum was relevant to their professional needs.	
MEASURE	ACCEPTABLE TARGET	TOTAL NUMBER OF STUDENT RECORDS MEETING ACCEPTABLE TARGET	TOTAL NUMBER OF STUDENT RECORDS OBSERVED	ASSESSMENT RESULTS: PERCENTAGE OF STUDENT RECORDS MEETING ACCEPTABLE TARGET	ASSESSMENT RESULTS: 1. EXCEEDS THE ACCEPTABLE TARGET 2. MEETS THE ACCEPTABLE TARGET 3. DOES NOT MEET THE ACCEPTABLE TARGET 4. INSUFFICIENT DATA

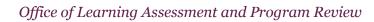




Direct Measure 1: CPC Comprehensive Exam - Business Integration and Strategic Management Section	BA Operations Management and Analysis Students, on average, must score at or above the average in the Peregrine Academic Services (PAS) Online Campus and Traditional Campus Aggregate Pools related to the Business Integration and Strategic Management section of the CPC comprehensive exam when compared to other competitive programs.	Ashford: Total 26, Mean 565: Traditional: Total 10212, Mean 509, Online: Total 6931 Mean, 569	Ashford: Total 26, Mean 565: Traditional: Total 10212, Mean 509, Online: Total 6931 Mean, 569	On average BA Operations Management and Analysis students scored above the average of the Peregrine Academic Services Online Aggregate Pool and above the average of the Traditional Aggregate Pool on the Management section of the Common Professional Component comprehensive exam.	2. MEETS THE ACCEPTABLE TARGET
Direct Measure 2: CPC Comprehensive Exam-Score	90% must score 400 or higher on the CPC comprehensive exam.	24	26	24 out of 26 (92.31%) BA Operation Management and Analysis students from July 1, 2013 to June 30, 2014 scored 400 or higher on the CPC comprehensive exam.	1. EXCEEDS THE ACCEPTABLE TARGET



Direct Measure 3: BUS 445 Final Paper	70% of BA Operations Management and Analysis students must receive a proficient or distinguished evaluation on relevant content criteria mapped to this PLO.	165	236	165 out of 236 (69.91%) BA Operation Management and Analysis records evaluated indicate proficient or distinguished performance on the BUS 445 Final Paper content criteria mapped to PLO 2.	3. DOES NOT MEET THE ACCEPTABLE TARGET
Indirect Measure 1: End of Program Survey: I understand the learning objectives of my course.	70% or more of students exiting the program will express satisfaction on the End of Program Survey by indicating either "Agree" or "Strongly Agree." The item to be used will be: • I understand the learning objectives of my courses.	49	55	89.09% of BA Operations Management & Analysis students upon completion of the program during the 2013-14 assessment cycle indicated that they agreed or strongly agreed that they understand the learning objective of my courses.	1. EXCEEDS THE ACCEPTABLE TARGET
Indirect Measure 2: End of Program Survey The curriculum was	70% or more of students exiting the program will express satisfaction on the End of Program Survey by indicating either "Agree"	52	55	94.54% of BA Operations Management & Analysis students	1. EXCEEDS THE ACCEPTABLE TARGET






relevant to my professional needs.	or "Strongly Agree." The item to be used will be: • The curriculum was relevant to my professional needs.			upon completion of the program during the 2013-14 assessment cycle indicated that they agreed or strongly agreed that that the curriculum was relevant to their professional needs.	
MEASURE	ACCEPTABLE TARGET	TOTAL NUMBER OF STUDENT RECORDS MEETING ACCEPTABLE TARGET	TOTAL NUMBER OF STUDENT RECORDS OBSERVED	ASSESSMENT RESULTS: PERCENTAGE OF STUDENT RECORDS MEETING ACCEPTABLE TARGET	ASSESSMENT RESULTS: 1. EXCEEDS THE ACCEPTABLE TARGET 2. MEETS THE ACCEPTABLE TARGET 3. DOES NOT MEET THE ACCEPTABLE TARGET 4. INSUFFICIENT DATA



Direct Measure 1: CPC Comprehensive Exam – Business Leadership Section	BA Operations Management and Analysis students, on average, must score at or above the average in the Peregrine Academic Services (PAS) Online Campus and Traditional Campus Aggregate Pools related to the Business Leadership section of the CPC comprehensive exam when compared to other competitive programs.	Ashford: Total 46, Mean 626: Traditional: Total 10311, Mean 548, Online: Total 7111, Mean, 569	Ashford: Total 46, Mean 626: Traditional: Total 10311, Mean 548, Online: Total 7111, Mean, 569	On average BA Operations Management and Analysis students scored above the average of the Peregrine Academic Services Online Aggregate Pool and above the average of the Traditional	2. MEETS THE ACCEPTABLE TARGET
				Aggregate Pool on the Business Leadership section of the Common Professional Component comprehensive exam.	
Direct Measure 2: CPC Comprehensive Exam-Score	90% must score 400 or higher on the CPC comprehensive exam.	24	26	24 out of 26 (92.31%) BA Operation Management and Analysis students from July 1, 2013 to June 30, 2014 scored 400 or higher on the CPC comprehensive exam.	1. EXCEEDS THE ACCEPTABLE TARGET



Direct Measure 3: INF 410 Final Paper	70% of BA Operations Management and Analysis students must receive a proficient or distinguished evaluation on relevant content criteria mapped to this PLO.	167	181	167 out of 181 (92.26%) BA Operation Management and Analysis records evaluated indicate proficient or distinguished performance on the INF 410 Final Paper content criteria mapped to PLO 3.	1. EXCEEDS THE ACCEPTABLE TARGET
Indirect Measure 1: End of Program Survey: I understand the learning objectives of my course.	70% or more of students exiting the program will express satisfaction on the End of Program Survey by indicating either "Agree" or "Strongly Agree." The item to be used will be: • I understand the learning objectives of my courses.	49	55	89.09% of BA Operations Management & Analysis students upon completion of the program during the 2013-14 assessment cycle indicated that they agreed or strongly agreed that they understand the learning objective of my courses.	1. EXCEEDS THE ACCEPTABLE TARGET
Indirect Measure 2: End of Program Survey The curriculum was	70% or more of students exiting the program will express satisfaction on the End of Program Survey by indicating either "Agree"	52	55	94.54% of BA Operations Management & Analysis students	1. EXCEEDS THE ACCEPTABLE TARGET






relevant to my professional needs.	or "Strongly Agree." The item to be used will be: • The curriculum was relevant to my professional needs.	ions sunnly chain	and product or	upon completion of the program during the 2013-14 assessment cycle indicated that they agreed or strongly agreed that that the curriculum was relevant to their professional needs.	
MEASURE	ACCEPTABLE TARGET	TOTAL NUMBER OF STUDENT RECORDS MEETING ACCEPTABLE TARGET	TOTAL NUMBER OF STUDENT RECORDS OBSERVED	ASSESSMENT RESULTS: PERCENTAGE OF STUDENT RECORDS MEETING ACCEPTABLE TARGET	1. EXCEEDS THE ACCEPTABLE TARGET 2. MEETS THE ACCEPTABLE TARGET 3. DOES NOT MEET THE ACCEPTABLE TARGET 4. INSUFFICIENT DATA



Direct Measure 1: CPC Comprehensive Exam – Global Dimensions of Business Section	BA Operations Management and Analysis students, on average, must score at or above the average in the Peregrine Academic Services (PAS) Online Campus and Traditional Campus Aggregate Pools related to the Global Dimensions of Business section of the CPC comprehensive exam when compared to other competitive programs.	Ashford: Total 26, Mean 583: Traditional: Total 10618, Mean 456, Online: Total 7503, Mean, 513	Ashford: Total 26, Mean 583: Traditional: Total 10618, Mean 456, Online: Total 7503, Mean, 513	On average BA Operations Management and Analysis students scored above the average of the Peregrine Academic Services Online Aggregate Pool and above the average of the Traditional Aggregate Pool on the Global Dimensions of Business section of the Common Professional Component comprehensive	2. MEETS THE ACCEPTABLE TARGET
Direct Measure 2: CPC Comprehensive Exam-Score	90% must score 400 or higher on the CPC comprehensive exam.	24	26	exam. 24 out of 26 (92.31%) BA Operation Management and Analysis students from July 1, 2013 to June 30, 2014	1. EXCEEDS THE ACCEPTABLE TARGET



				scored 400 or higher on the CPC comprehensive exam.	
Direct Measure 3: INF 336 Final Paper	70% of BA Operations Management and Analysis students must receive a proficient or distinguished evaluation on relevant content criteria mapped to this PLO.	N/A	N/A	There are less than 10 students in this program who completed this measure based on the current criteria for determining which students to include. As a result, findings will not be reported for the 2013-14 assessment cycle.	4. INSUFFICIENT DATA
Indirect Measure 1: End of Program Survey: I understand the learning objectives of my course.	70% or more of students exiting the program will express satisfaction on the End of Program Survey by indicating either "Agree" or "Strongly Agree." The item to be used will be: • I understand the learning objectives of my courses.	49	55	89.09% of BA Operations Management & Analysis students upon completion of the program during the 2013- 14 assessment	1. EXCEEDS THE ACCEPTABLE TARGET





				cycle indicated that they agreed or strongly agreed that they understand the learning objective of my courses.	
Indirect Measure 2: End of Program Survey The curriculum was relevant to my professional needs.	70% or more of students exiting the program will express satisfaction on the End of Program Survey by indicating either "Agree" or "Strongly Agree." The item to be used will be: • The curriculum was relevant to my professional needs.	52	55	94.54% of BA Operations Management & Analysis students upon completion of the program during the 2013- 14 assessment cycle indicated that they agreed or strongly agreed that that the curriculum was relevant to their professional needs.	1. EXCEEDS THE ACCEPTABLE TARGET



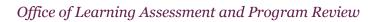
PLO 5 – Understand et	PLO 5 – Understand effective decision-making, problem solving, and technical skills required in management.					
MEASURE	ACCEPTABLE TARGET	TOTAL NUMBER OF STUDENT RECORDS MEETING ACCEPTABLE TARGET	TOTAL NUMBER OF STUDENT RECORDS OBSERVED	ASSESSMENT RESULTS: PERCENTAGE OF STUDENT RECORDS MEETING ACCEPTABLE TARGET	ASSESSMENT RESULTS: 1. EXCEEDS THE ACCEPTABLE TARGET 2. MEETS THE ACCEPTABLE TARGET 3. DOES NOT MEET THE ACCEPTABLE TARGET 4. INSUFFICIENT DATA	
Direct Measure 1: CPC Comprehensive Exam - Quantitative Research Techniques and Statistics	BA Operations Management and Analysis students, on average, must score at or above the average in the Peregrine Academic Services (PAS) Online Campus and Traditional Campus Aggregate Pools related to the Quantitative Research Techniques and Statistics of the CPC comprehensive exam when compared to other competitive programs.	Ashford: Total 26, Mean 507: Traditional: Total 10418, Mean 388, Online: Total 7381, Mean, 454	Ashford: Total 26, Mean 507: Traditional: Total 10418, Mean 388, Online: Total 7381, Mean, 454	On average BA Operations Management and Analysis students scored above the average of the Peregrine Academic Services Online Aggregate Pool and above the average of the Traditional	2. MEETS THE ACCEPTABLE TARGET	



				Aggregate Pool on the Quantitative Research Techniques and Statistics section of the Common Professional Component comprehensive exam.	
Direct Measure 2: CPC Comprehensive Exam-Score	90% must score 400 or higher on the CPC comprehensive exam.	24	26	24 out of 26 (92.31%) BA Operation Management and Analysis students from July 1, 2013 to June 30, 2014 scored 400 or higher on the CPC comprehensive exam.	1. EXCEEDS THE ACCEPTABLE TARGET
Direct Measure 4: INF 337 Final Paper	70% of BA Operations Management and Analysis students must receive a proficient or distinguished evaluation on relevant content criteria mapped to this PLO.	230	255	230 out of 255 (90.19%) BA Operation Management and Analysis records evaluated	1. EXCEEDS THE ACCEPTABLE TARGET



				indicate proficient or distinguished performance on the INF 337 Research Paper content criteria mapped to PLO 5.	
Indirect Measure 1: End of Program Survey: I understand the learning objectives of my course.	70% or more of students exiting the program will express satisfaction on the End of Program Survey by indicating either "Agree" or "Strongly Agree." The item to be used will be: • I understand the learning objectives of my courses.	49	55	89.09% of BA Operations Management & Analysis students upon completion of the program during the 2013- 14 assessment cycle indicated that they agreed or strongly agreed that they understand the learning objective of my courses.	1. EXCEEDS THE ACCEPTABLE TARGET
Indirect Measure 2: End of Program Survey The curriculum was relevant to my professional needs.	70% or more of students exiting the program will express satisfaction on the End of Program Survey by indicating either "Agree" or "Strongly Agree." The item to be used will be:	52	55	94.54% of BA Operations Management & Analysis students upon	1. EXCEEDS THE ACCEPTABLE TARGET





The curriculum was relevant to my	completion of
professional needs.	the program
professional needs:	during the 2013-
	14 assessment
	cycle indicated
	that they agreed
	or strongly
	agreed that that
	the curriculum
	was relevant to
	their
	professional
	needs.



OVERALL RECOMMENDATIONS

Overall, it is recommended that the Program Lead for the Bachelor of Arts in Operations Management and Analysis review the assessment plans (including measures used, alignment mapping, and targets set) and Curriculum Map in preparation for the 2014-2015 assessment cycle. This will determine the appropriateness of the assignments and mapping for each PLO.

It is recommended to review BUS445 as the acceptable target for PLO2 was not met.

ANNUAL ASSESSMENT PLAN ACTION ITEM STATUS REPORT						
OUTCOME	MEASURE	KEY/RESPONSIBLE PERSONNEL	STATUS	ANTICIPATED DATE OF COMPLETION		
PLOs 1-5	Continued levels of student achievement on all PLOs.	Program Chair and Faculty	Complete	June 2015		
Action Details	The Program Chair for the Bachelor of Arts in Operations Management and Analysis and faculty will continue to monitor learning outcomes achievement on PLO1-5 throughout the 14-15 academic year.					
OUTCOME	MEASURE KEY/RESPONSIBLE STATUS ANTICIPATED DATE O COMPLETION					
PLO 2	Continued levels of student achievement on all PLOs.	Program Chair and Faculty	Complete	June 2015		
Action Details	It is recommended to review BUS445 as the acceptable target for PLO2 was not met.					